





THE MEDIATING ROLE OF FIRM PRESTIGE IN THE RELATIONSHIP BETWEEN PERCEIVED QUALITY AND BEHAVIOUR INTENTION IN CUSTOMER CAFETERIA EXPERIENCES

Caglar Samsa, ORCID: https://orcid.org/ 0000-0002-9827-7969

Ph.D., Kafkas University, Turkey

Corresponding author: Caglar Samsa, cglrsms@gmail.com

Type of manuscript: research paper

Abstract. Customer experience is viewed from different perspectives as an economic, marketing, management, and competitive strategy. Regardless of the perspective, customer experience is a business strategy and a critical concept that plays a key role in firm success in the 21st century. In recent years, there has been an increasing focus on customer experience as a way for companies to differentiate themselves and build strong relationships with their customers. This approach is based on the idea that companies can build emotional bonds with their customers by providing memorable and positive experiences, leading to greater loyalty, repeat business and positive word-of-mouth. To create these experiences, companies adopt a customer-centric approach that involves understanding their customers' needs, preferences and behaviours and using this information to design and deliver experiences that exceed their expectations. This approach requires moving away from traditional product-centric or sales-oriented strategies and instead places the customer at the centre of the company's operations and decision-making processes. From a customer-centric perspective, meeting customer expectations in customer experiences is very important in shaping customer perceptions, attitudes and behaviours. From an experience-based perspective, a study was designed by taking into account the expectancy-affirmation theory, which is a psychological model that explains how customers evaluate their satisfaction with a product or service based on their expectations and perceptions of the experience, and a psychological theory that predicts that meeting customers' expectations from their experiences may lead to a change in customer behaviour. The study examined the mediating role of firm prestige in the relationship between the perceived quality of customer experiences and customer behaviour intention. For this purpose, data were collected from 230 participants who had cafeteria experience through a questionnaire. The collected data were increased to 5000 by bootstrapping (derivative sampling) through the PLS-SEM algorithm. The study found that store prestige partially mediated the relationship between perceived experience quality and behavioural intention (customer satisfaction/loyalty) but did not mediate the relationship between food quality and behavioural intention (customer satisfaction/loyalty). The study also found that store prestige mediated the relationship between atmosphere quality and service quality, and behavioural intention (customer satisfaction/loyalty). Subsequently, cafeteria management policies should prioritise atmosphere and service quality. These factors directly impact the store's prestige, leading to customer satisfaction and loyalty.

Keywords: atmosphere quality, customer loyalty, customer satisfaction, food quality, service quality.

JEL Classification: M30, M31, M39.

Received: 30 April 2023 **Accepted:** 20 June 2023 **Published:** 30 June 2023

Funding: There is no funding for this research.

Publisher: Academic Research and Publishing UG, Germany.

Founder: Sumy State University and Academic Research and Publishing UG (i.G.), Germany.

Cite as: Samsa, C. (2023). The Mediating Role of Firm Prestige in the Relationship between Perceived Quality and Behaviour Intention in Customer Cafeteria Experiences. *Marketing and Management of Innovations*, 2, 87–100. https://doi.org/10.21272/mmi.2023.2-09

Copyright: © 2023 by the author. This article is an open-access article distributed under the terms and conditions of the Creative Commons Attribution (CC BY) license (https://creativecommons.org/licenses/by/ 4.0/).



\$ sciendo



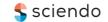
Introduction. The food and beverage industry, which is one of the key actors of the service sector, continues to gain momentum daily, besides gaining a considerable place in the global market. According to the report prepared by the Business Company, the global food and beverage service market was be \$3,232.94 billion in 2021. When it comes to 2022, it is seen that this rate has reached 3,650.22 billion dollars, with a growth of 12.9%. Despite the effects of the Covid-19 pandemic, this market is expected to reach \$4.749.28 billion in 2026 with an average growth of 6.8% (thebusinessresearchcompany.com). When the studies on restaurants and cafeterias, which are the two main elements of the food and beverage industry, are examined, it is seen that the studies on restaurants (fast food and others) are quite high (Bartikowski et al., 2011; Davis and Carpenter, 2009; Etemad-Sajadi and Rizzuto, 2013; S. S. Jang et al., 2011; Rajput and Gahfoor, 2020). Studies on cafeterias are relatively limited (Alvarez-Monell et al., 2022; Andaleeb and Caskey, 2007; Garg and Kumar, 2017; Soebandhi et al., 2020). It is seen that most of these studies are with university or school cafeterias. However, according to the Oxford English Dictionary, a cafeteria or cafe is "a place where we can buy drinks and simple food"(oxfordlearnersdictionaries.com). Therefore, unlike restaurants, cafeterias are places with limited fast food facilities and more beverage facilities than restaurants. In this respect, studies on cafeterias could be more extensive in the literature. However, the food and beverage industry is an element to be addressed.

Considering this information, customer experiences in the sector were analysed. Because in all branches of the service sector, customer experiences are considered a very important strategy to achieve company success and competitive advantage (Pine and Gilmore, 1998). Customers form the basis of customer experiences. In this respect, it is critical to examine the effects of customer experiences on customer behaviour intentions (Kim and Choi, 2013). In the study, the behaviours shaped through customer experiences are handled as customer loyalty and satisfaction. The emergence of customer satisfaction and loyalty, primary criteria supporting the firm's success, dates back to the first half of the twentieth century. These concepts were examined in 1938 with Lewin's expectancy—disconfirmation theory (EDT). This theory compares customer judgments with their previous expectations and later perceived performance (Cardozo, 1965). In the 1970s, studies on customer satisfaction gained momentum. After these years, many theoretical infrastructures related to pioneers that create customer satisfaction have been proposed.

Most of these theories are based on customer expectations. So much so that while satisfaction is about the product meeting the customers' expectations, dissatisfaction is about the products and services being below customer expectations (Churchill and Surprenant, 1982). In the 1980s, the theory began to be widely used in marketing literature, especially in customer satisfaction/dissatisfaction studies. During these years, Oliver (1980) proposed a four-stage model. This model is discussed within the scope of expectation-performance-approval-satisfaction. Therefore, customer satisfaction and loyalty, as a result of perception performance, are evaluated in line with this theory. Customer behavioural intentions are also shaped within the scope of this theory. For example, the difference between the qualities customers expect from a product and its quality results in customer satisfaction. In short, if the actual quality is higher than expected, customer loyalty is higher (Choi et al., 2019). After these concepts have been used in the marketing literature, many studies have examined the factors that create customer satisfaction and customer loyalty in the cafeteria industry.

In studies conducted in the food and beverage industry promotion (Khan et al., 2013), taste (Khan et al., 2013), service quality (Chun and Nyam-Ochir, 2020; Etemad-Sajadi and Rizzuto, 2013; Jang and Lee, 2020; Khan et al., 2013; Liu et al., 2017; Qin and Prybutok, 2008; Qin and Prybutok, 2009; Rajput and Gahfoor, 2020), brand (Khan et al., 2013), store apperance (Pettijohn et al., 1997), physicial environment (Hanaysha, 2016; Jang and Lee, 2020; Khan et al., 2013; Rajput and Gahfoor, 2020), price (Chun and Nyam-Ochir, 2020; Etemad-Sajadi and Rizzuto, 2013; Jang and Lee, 2020; Khan et al., 2013; Pettijohn et al., 1997; G. Qin and Prybutok, 2008), customer expectation (Khan et al., 2013), food quality (Chun and Nyam-Ochir, 2020; Etemad-Sajadi and Rizzuto, 2013; Hanaysha, 2016; Pettijohn et al., 1997; Qin and Prybutok, 2008; Qin and Prybutok, 2009; Rajput and Gahfoor, 2020), perceived value (Qin and Prybutok, 2009), courtesy (Pettijohn et al., 1997), price fairness (Hanaysha, 2016), speed of service (Pettijohn et al., 1997), cleanliness (Pettijohn et al., 1997), menü variety (Pettijohn et al., 1997), value (Pettijohn et al., 1997), atmosphere (Chun and Nyam-Ochir, 2020), image (Etemad-Sajadi and Rizzuto, 2013) factors on customer satisfaction was examined. In addition, service quality (Hidayat et al., 2019; Liu et al., 2017), image (Etemad-Sajadi and Rizzuto, 2013), perceived reputation (Quoquab et al., 2020), trust (Bove and Mitzifiris, 2007; Carranza et al., 2018; Quoquab et al., 2020), product quality (Hidayat et al., 2019), price fairness (Hidayat et al., 2019), satisfaction (Bove and Mitzifiris, 2007; Carranza et al., 2018), brand image (Mobarak et al., 2022), commitment (Bove and Mitzifiris, 2007), customer-based corporate reputation (Bartikowski et al., 2011) have also examined the effects on customer loyalty. Apart from these studies, studies examine the indirect effects on the food and







beverage industry. For instance, the moderated role of customer emotions in the relationship between customer satisfaction and customer loyalty (Bloemer and de Ruyter, 1999) and the moderated role of brand image and customer satisfaction in the effect of customer experiences on customer loyalty (Jin et al., 2016).


Today, cafeterias have gained a critical place in the market. The cafeteria industry is highly competitive, making establishing a lasting presence in the market challenging. The study focused on identifying factors contributing to customer satisfaction and loyalty, which are crucial for maintaining a strong market presence in the cafeteria industry. It also examined how customer experiences, particularly store prestige, influence these behaviours. These findings provide practical insights for achieving long-term success in the market. The study aims to address a significant gap in the existing literature by exploring the mediating role of store prestige in the relationship between perceived quality and customer behavioural intentions in the food and beverage industry. To our knowledge, no previous studies have investigated this specific aspect. Therefore, this research is expected to make valuable theoretical contributions.

Based on the provided information, the study consists of several sections, including a literature review, research methodology, analysis, and conclusion. These sections are commonly included in research studies and provide a structured approach for investigating the research topic, gathering data, analysing findings, and concluding.

Literature Review. Perceived quality is defined as customers' subjective judgments about the superiority of products (Zeithaml, 1988). Apart from these definitions, Martens and Martens (2001) characterised quality as "the degree of excellence of an asset." From this point of view, it is possible to evaluate perceived quality as the cognitive reactions underlying customers' purchasing behaviours (Kumar et al., 2009). When product or service characteristics are considered, the degree of excellence in the customers' perceptions can be defined as the perceived quality. The perceived quality in the food industry is handled in three basic dimensions food quality, atmosphere quality, and service quality (Ribeiro and Prayag, 2019). Food quality is expressed as customers' evaluations of the overall performance of food. It is one of the critical factors affecting customer behaviour, such as loyalty, intention to visit the restaurant (Clark and Wood, 1999), brand coolness perception (Zhang et al., 2021), and customer satisfaction (Pettijohn et al., 1997), helping firm (Jeong and Jang, 2011). Previous studies have addressed food quality from different perspectives. Food quality consists of the product taste offered in restaurants, menu variety, portions adequacy, healthy product options (Ha and Jang, 2010), food freshness, food ingredients (Jiang et al., 2021), presentation, colour, temperature (Sulek and Hensley, 2004), etc. This study uses food quality, food portion, authenticity, temperature, taste, availability of healthy alternatives, freshness, and presentation dimensions. Another considerable dimension of perceived quality in the food industry is the atmosphere quality. The atmosphere is the physical features of the store that are used to attract customers to the store and to develop the store's image (Berman and Evans, 2010). According to a different definition, it is considered the design of the store environment that appeals to the customers' senses (Levy et al., 2012). The atmosphere quality can be defined as the perfection of the physical environment elements that affect our senses, such as smell, decor, comfort, cleanliness, design, and music (Ribeiro and Prayag, 2019). Another essential factor of perceived quality is service quality. The service is defined as "jobs, processes, and performances" in its shortest definition (Zeithaml and Bitner, 1996). Service quality is the difference between perceptions and expectations about the firm providing these services (Bolton and Drew, 1991). According to a different definition, service quality can be defined as the difference between customers' expectations for services and the basic service (Parasuraman et al., 1985).

Prestige is evaluated both individually and organizationally in the literature. In the personal sense, it is defined as "respect or honour offered to individuals as a social attitude." In organisational terms, it is the individuals showing this attitude toward honour and respect for organisations (Dawson, 1988). It is possible to reach many definitions related to the prestige concept from a marketing perspective. The prestige is mentioned together with the brand in many sources. Based on the brand, prestige is defined as the status and reputation of a brand (Stokburger-Sauer et al., 2012). In another definition, prestige is associated with positioning and is defined as a relatively high positioning of products associated with a brand (Steenkamp et al., 2003). Apart from brands, products also have prestige. In the prestige of the products, the evaluator is the customer. In customer-based and product-based evaluation, prestige is defined as the subjective customer judgments in the context of the product's social status (Dubois and Czellar, 2002). In addition, another prestige perspective, in which customers are subjective evaluators, is store prestige. This concept can be defined as the reputation or status of a store's name in the consumer's mind (Konuk, 2019). Prestige, in this respect, refers to tangible and intangible elements that provide social status to customers (Hwang and Hyun, 2012).

Customers are considered crucial actors for firms. In a customer-based approach, customer behaviours are critical for firms. Two of these behaviours are customer loyalty and customer satisfaction. In the study, these





two dimensions were discussed. At the same time, reaching a single definition in the literature on customer satisfaction is impossible. Halstead et al. (1994) defined this concept as the emotional reaction that occurs due to specific standards in customers' perceptions before purchasing behaviour and meeting these standards after the purchase. In a similar definition in which customer costs are also taken into account, customer satisfaction is defined as the customer's reactions as a result of comparing customer expectations, gains from the product, and costs related to the product during the purchase and use of a product (Churchill and Surprenant, 1982). Another critical concept in customer behavioural intention is customer loyalty.

Customer loyalty is derived based on customers' positive attitudes towards a product. In this respect, customer loyalty includes customers repurchasing a product or service, recommending it to other customers (WOM), and not responding to competitors' marketing efforts (Szczepańska and Gawron, 2011). In short, customer loyalty is considered loyalty to a brand or firm (Oyman, 2002). In a different definition, customer loyalty is defined as customers continuing to buy from the firm, preferring this firm to others, and moving the firm's relationship forward. However, many firms offer similar products (Zeithaml et al., 1996). Based on these definitions, customer satisfaction can be expressed as customer satisfaction/dissatisfaction due to meeting/not meeting the customer expectations after their product and service experiences. Customer loyalty can be defined as customers' preference for the firm in their future purchases, recommending the firm or its products to those around them, and establishing long-term relationships with the firm.

The literature review and theoretical framework formulated six hypotheses to examine the perceived quality, store prestige, and behavioural intention variables. These hypotheses are presented below.

- **H1:** Store prestige has a mediator role in the effect of food quality on customer satisfaction.
- **H2:** Store prestige has a mediator role in the effect of atmosphere quality on customer satisfaction.
- **H3:** Store prestige has a mediator role in the effect of service quality on customer satisfaction.
- **H4:** Store prestige has a mediator role in the effect of food quality on customer loyalty.
- **H5:** Store prestige has a mediator role in the effect of atmosphere quality on customer loyalty.
- **H6:** Store prestige has a mediator role in the effect of service quality on customer loyalty.

Methodology and research methods. Three different scales were used during the questionnaire creation for the study. These are the scales of perception quality (food quality, atmosphere quality, service quality), store prestige, and behaviour intention (satisfaction, loyalty). Therefore, in the study, 38 questions, 32 Likert-type questions (1= Strongly disagree,... 5= Strongly agree), and 6 were demographic, were directed to the participants.

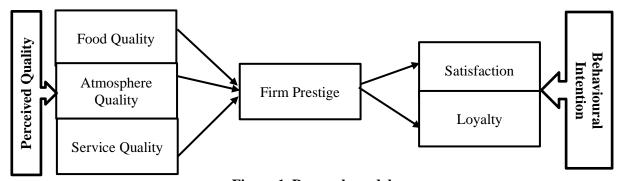


Figure 1. Research model

Sources: developed by the author.

Table 1 shows the Likert-type questions asked to the participants and what dimensions these questions contain. The study questions were translated from English to Turkish with experts' support, and the Turkish version was applied to the participants. Accordingly, both the original (English) version and the adapted (Turkish) version are presented in Table 1.

As seen in Table 1, the food quality dimension consists of seven questions, the atmosphere quality dimension consists of six questions, the service quality dimension consists of nine questions, the store prestige dimension consists of three questions and the satisfaction dimension consists of three questions. The loyalty dimension consists of four questions.

Two hundred thirty people with different demographic characteristics participated in the study. Participants were selected by convenience sampling, and data were collected through a physical questionnaire. Cafeterias' customers in Kars were asked to answer questions based on their recent experience.





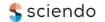
Table 1. Measurement variables

Table 1. Measurement variables							
Author	English Version/ Adapted to Turkish Version	Source					
Food Q,	FQ1-Food authenticity/ Kafede otantik ürünlere ulaşabiliyorum.						
Yiyecek	FQ2-Food presentation/ Kafede yiyeceklerin sunumunu beğeniyorum.						
К.	FQ3-Appropriate food portion/ Kafede yiyeceklerin porsiyonları uygundur.						
	FQ4-Food taste/ Kafede yiyecekler lezzetlidir.						
	FQ5-Availability of healthy alternatives/ Kafede sağlıklı yiyecek alternatiflerine						
	ulaşabiliyorum.						
	FQ6-Freshness of food/ Kafede yiyecekler tazedir.						
	FQ7-Food temperature/ Kafede yiyeceklerin sıcaklığı genellikle uygundur.						
Atmosph	AQ8-Authenticity of the atmosphere/ Kafe otantik bir atmosphere sahiptir.						
ere Q.	AQ9-Aromas and scents in the establishment/ Kafe ilgi çekici bir şekilde Lokar.						
Atmosfer	AQ10-Music quality and volume / Kafede müziğin kalitesi ve yoğunluğu oldukça iyidir.						
К.	AQ11-Comfort of the dining area / Kafede yemek alanları oldukça konforludur.						
	AQ12-Cleanliness of the dining area bathroom/ Kafenin tüm alanları oldukça temizdir.						
	AQ13-Pleasant decor/ Kafenin dekoru oldukça iyi dizayn edilmiştir.	Ribeiro					
Service	SQ14-Staff friendliness and helpfulness/ Kafe çalışanları yardımsever ve güler yüzlüdür.	and					
Q.	SQ15-Staff knowledge of the menü/ Kafe çalışanları menü hakkında yeterli bilgiye	Prayag					
Hizmet	sahiptir.	(2019)					
К.	SQ16-Staff competency, dependability and consistency/ Kafe çalışanları hizmet alanında						
	yetkindir.						
	SQ17-Staff competency, dependability and consistency/ Kafe çalışanları güvenilirdir.						
	SQ18-Staff competency, dependability and consistency/ Kafe çalışanları tutarlı hizmet						
	sunarlar.						
	SQ19-Level of personalization of the service / Kafe çalışanları müşteri ihtiyaçlarını						
	dikkate alarak müşteriye özel hizmet sunarlar.						
	SQ20-Feeling special in the eyes of the staff/ Bir müşteri olarak kafe çalışanlarının						
	gözünde özel olduğumu hissediyorum.						
	SQ21-General service levels at XYZ restaurant/ Kafede genel hizmet seviyeleri tatmin						
	edici düzeydedir.						
	SQ22-Safety of the location/ Kafe güvenilir bir konumda yer almaktadır.						
Prestige	CP23-This store is very prestigious/ Bu kafe oldukça prestijlidir.	Jin et al.,					
Prestiji	CP24-This store has high status/ Bu kafe yüksek statüye sahiptir.	(2016),					
	CP25-This store is very upscale/ Bu kafe oldukça lükstür.	Konuk,					
		(2019)					
Satisfacti	ST26-I was happy with the dining experience at this restaurant/ Bu kafeyi						
on	deneyimlediğim için oldukça mutluyum.						
Memnuni	ST27-I was pleased with the dining experience at this restaurant/Bu kafedeki						
yet	deneyimimden oldukça memnun kaldım.						
	ST28-Overall I was satisfied with the dining experience at this restaurant/ Genel anlamda						
	bu kafedeki deneyimim beni memnun etti.	Jin et al.					
Loyalty	LOY29-I would like to come back to this restaurant in the future/ Gelecekte bu kafeye	(2016)					
Sadakat	tekrar gelme niyetindeyim.						
	LOY30-I would recommend this restaurant to my friends/ Bu kafeyi arkadaşlarıma						
	önereceğim.						
	LOY31-I would recommend this restaurant to others/ Bu kafeyi başkalarına önereceğim						
	LOY32-I would say positive things about this restaurant to others/ Bu kafe hakkında						
	aşkalarına olumlu şeyler söyleyeceğim						
~							

Sources: developed by the author.

The demographic characteristics of the individuals participating in the study are presented in Table 2. While the average of two-thirds of the participants in the study was men, when the age distribution was examined, it was seen that the majority (91%) were between the ages of 18-33. In addition, while three-quarters of the participants are single individuals on average, half have a monthly income of less than 6000 TL. On average, half of the participants have undergraduate education, while an average of one-third is composed of students.





AR&P

Table 2. Demographic data of the sample

	Variable	N	Rate (%)	
Gender	Female	65	28,3	
	Male	165	71,7	
Age	18-25	124	53,9	
	26-33	84	36,5	
	Above 33	21	9,1	
	Missing	1	0,4	
Marital Status	Married	45	19,6	
	Single	177	77	
	Missing	8	3,5	
Monthly	4000 and less	80	34,8	
Revenue (TL)	4001-6000	41	17,8	
	6001-8000	32	13,9	
	8001-10000	29	12,6	
	100001-12000	16	7	
	Over 12000	28	12,2	
	Missing	4	1,7	
Education	Primary education degree	4	1,7	
Level	High school degree	41	17,8	
	Associate degree	39	17	
	Bachelor degree	111	48,3	
	Graduate degree	33	14,3	
	Missing	2	0,9	
Occupation	Student	70	30,4	
	Officer	32	13,9	
	Teacher	20	8,7	
	Worker	14	6,1	
	Tradesman	14	6,1	
	Others (Academician et al., etc.)	50	21,7	
	Missing	30	13,0	
	TOTAL	230	100	

Sources: developed by the author.

Results. In the first stage of the study, a pre-test was applied to 40 participants, and the reliability and validity of the answers were measured. In the next stage, the reliability coefficients were found to be sufficient, and it was decided to continue the data acquisition process. The PLS-SEM algorithm was used in the analysis phase of the study. A structural equation model was applied through this algorithm. The entire sample group consisting of 230 participants was drawn to 5000 samples using the bootstrapping method, and the analyses were carried out on this sample group. The SEM model includes a two-stage process. The first stage is confirmatory factor analysis (CFA), and the second is structural equation analysis (Anderson and Gerbing, 1988). Confirmatory factor analysis (CFA) tests the coherence of the measurement model for analysis. This analysis aims to test the measurement model's validity and reliability. In the first stage of the process, Cronbach alpha, composite reliability, average variance extracted, and Fornell-Larcker criteria were examined within the scope of convergent and discriminant validity. The data for these variables, specific to the study, are presented in Table 3.

Table 3. Convergent and discriminant validity

Variables	Alpha	CR	AVE	1	2	3	4	5	6
Fornell-Larcker Criterion									
Atmosphere Quality	0,862	0,897	0,592	0,769					
Store Prestige	0,855	0,933	0,874	0,713	0,935				
Food Quality	0,896	0,920	0,658	0,727	0,630	0,811			
Loyalty	0,813	0,915	0,843	0,582	0,671	0,517	0,918		
Satisfaction	0,806	0,912	0,838	0,682	0,766	0,586	0,792	0,915	
Service Quality	0,924	0,937	0,651	0,673	0,646	0,650	0,668	0,693	0,807

 $AVE = ((summation\ of\ the\ square\ of\ the\ factor\ loadings)/\ (summation\ of\ the\ square\ of\ the\ factor\ loadings))+(summation\ of\ the\ summation\ of\ the\ factor\ loadings)/\ ((square\ of\ the\ summation\ of\ the\ factor\ loadings))+(square\ of\ the\ summation\ of\ the\ error\ variances))$

Sources: developed by the author.







The first value examined within the scope of convergent and discriminant validity is the Alpha value. This value is expected to exceed 0.70 (Hair et al., 2013). When the study data are examined, it is seen that the alpha value meets this condition. Another significant value is CR. This value is expected to exceed 0.80 (Daskalakis and Mantas, 2008). The study data show that the necessary conditions for this value are met. Another critical value is the AVE. AVE value higher than 0.50 is expected. (Hair et al., 2013). The data in Table 3 proves that this condition is met. Another important criterion is the Fornell-Larcker criterion. According to these criteria, the values of each variable should be higher than the other variables (Fornell and Larcker, 1981). It is fixed in the table that these criteria are also met. Another essential condition is factor loads. Data on factor loads are presented in Table 4.

Table 4. Item loadings

Table 4. Item loadings									
Items	Food Quality	Atmosphere Quality	Service Quality	Store Prestige	Satisfaction	Loyalty			
FQ2	0,808	- ·							
FQ3	0,835								
FQ4	0,866								
FQ5	0,801								
FQ6	0,799								
FQ7	0,752								
AQ8		0,767							
AQ9		0,838							
AQ10		0,734							
AQ11		0,754							
AQ12		0,736							
AQ13		0,781							
SQ14			0,770						
SQ15			0,775						
SQ16			0,826						
SQ17			0,810						
SQ18			0,812						
SQ19			0,837						
SQ20			0,785						
SQ21			0,837						
CP23				0,934					
CP25				0,935					
ST26					0,923				
ST27					0,908				
LOY29						0,920			
LOY32						0,916			

(FQ1, SQ22, SP24, ST28, LOY30, and LOY31 coded questions were excluded because they did not meet the necessary conditions for analysis)

Sources: developed by the author.

The factor loadings of the variables are given in Table 4. Hair et al. (2017) argue that factor loads should be above 0.708. When the table was examined, it was seen that the factor loads of all variables were higher than 0.708. Confirmatory Factor Analysis (CFA) showed that the measurement model met the necessary conditions, and the structural model stage was started. In the structural equation analysis stage, subjects such as t values, p values, mean and standard deviation related to the study were included. These values related to the study are presented in Table 5.

Table 5. Hypotheses testing

Нур.	Relationship	Mean	S.Dev	T.Value	P	Accept
H1	Food Quality -> Store Prestige -> Satisfaction	0,114	0,060	1,904	0,057	No
H2	Atmosphere Quality->Store Prestige->Satisfaction	0,334	0,074	4,421	0,000	Yes
Н3	Service Quality -> Store Prestige -> Satisfaction	0,197	0,064	3,108	0,002	Yes
H4	Food quality -> Store Prestige -> Loyalty	0,100	0,053	1,899	0,058	No
H5	Atmosphere Quality -> Store Prestige -> Loyalty	0,292	0,066	4,392	0,000	Yes
H6	Service Quality -> Store Prestige -> Loyalty	0,173	0,057	3,050	0,002	Yes

Sources: developed by the author.



\$ sciendo

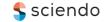


When the study hypotheses were tested, it was determined that the store prestige did not have any mediating role on the effect of food quality on customer satisfaction and loyalty. In addition, a substantial result of the study is that store prestige plays a mediating role in the effect of atmosphere quality and service quality on customer behaviour intention (satisfaction and loyalty). When the degree of effect is examined within the study hypotheses, It is seen that atmosphere quality is the leading perceived quality dimension that affects customer loyalty through store prestige. In this interaction, service quality takes second place. In customer satisfaction, another dimension of customer behaviour intention, the leading perceived quality factor in which the store prestige plays a mediating role is the atmosphere quality. In this interaction, service quality takes second place.

The study examines the perceived quality factors that affect the customer's behavioural intentions in the cafeteria industry through store prestige. In this respect, the perceived quality factors (atmosphere quality, service quality, and food quality) that create customer loyalty and customer satisfaction with the role of store prestige are examined. Evidence indicates that perceived quality significantly influences customer behavioural intention (Kumar and Grisaffe, 2004; Zabkar et al., 2010). As far as we have examined, no study has been found on the mediating role of store prestige in this effect. This aspect of the study is expected to contribute to the field significantly. The first of these contributions is that the store prestige plays a critical role in the effect of atmosphere quality on customer behaviour intention. The store atmosphere forms the basis of customer experiences in today's market conditions. This aspect of the experience is considered one of the significant determinants of customer satisfaction and plays an active role in customer preferences (Asmoro Kanthi et al., 2016). Many times beyond customer satisfaction, it has been considered a crucial factor that causes customers to recommend their product and service experiences to other customers (Dhurup et al., 2013). Direct effects will also play a supporting role in examining this indirect effect, which is the study's primary purpose. When the data related to the study are examined, it is seen that the atmosphere quality has a remarkable effect on the store prestige (p=0,000, t=4,612, \bar{x} =0,435). The study concluded that store prestige is undeniably crucial in the relationship between atmosphere quality and customer loyalty (p=0.000, t=4.392, \bar{x} =0.292) and the relationship between atmosphere quality and customer satisfaction (p=0.000, t=4.421, \bar{x} =0.333). In the studies, much data has been reached that the store atmosphere has a serious aspect in creating customer loyalty and has an undeniable matter in customers' repurchase intentions (Ha and Jang, 2012; Soebandhi et al., 2020). In this respect, it is seen that the results of the study are consistent with previous studies. Another substantial contribution is that store prestige plays a critical role in the effect of service quality on behavioural intention. Service quality, which has a great place in marketing, has been associated with many concepts in the literature. These concepts are firm performance (Sampaio et al., 2019), loyalty (Famiyeh et al., 2018; Fida et al., 2020; Koay et al., 2022), satisfaction (Famiyeh et al., 2018; Fida et al., 2020; Koay et al., 2022), perceived value (Li and Shang, 2020; Tuncer et al., 2021; Uzir et al., 2021), purchase intention (Dapas et al., 2019; Naeem, 2019; Zarei et al., 2019), WOM (Alrwashdeh et al., 2020; Gholipour et al., 2018; If ie et al., 2018), et al. The study examined the mediating effect of store prestige on the effect of service quality on customer behaviour intention. In addition to the direct effects in the literature, the study obtained some data to support the results. As a result of the analysis, it was seen that service quality significantly affects store prestige (p=0,001, t=3,193, \bar{x} =0,257). In the case of indirect effects, it has been observed that store prestige plays a crucial role in the effect of service quality on customer satisfaction (p=0.002, t=3,108, \bar{x} =0.197) and customer loyalty (p=0.002, t=3.050, \bar{x} =0.173). The last contribution is that store prestige does not play a role in the effect of food quality on customer loyalty in the cafeteria industry. This result is supported by the fact that food quality does not directly affect store prestige (p=0.058, t=1.898, \bar{x} =0.149). However, store prestige significantly affects customer satisfaction (p=0.000, t=22,693, \bar{x} = 0.767) and customer loyalty (p=0.000, t=15.759, $\bar{x}=0.672$). Food quality is a substantial component that creates customer satisfaction in restaurants. Restaurants must pay attention to food quality to ensure customer satisfaction and repeat customers (Namkung and Jang, 2007). However, there are also studies where product quality does not affect customer behavioural intention (Jang and Namkung, 2009). According to the study's results, it can be said that different factors that support customer food quality have a role in this interaction.

Understanding customer behaviour is crucial for companies to thrive in the market. Customer satisfaction and loyalty are indeed key behaviours for businesses. Companies employ various strategies to cultivate happy and loyal customer relationships. The study's results significantly shape companies' strategic decision-making processes. The study's crucial findings indicate that perceived customer experience quality, specifically the atmosphere quality dimension, significantly influences store prestige. This, in turn, leads to increased customer loyalty and satisfaction. Another notable finding is the active role of service quality, as another dimension of perceived experience quality, in shaping store prestige and its notable impact on customer







behaviour intentions. An interesting outcome of the study is that food quality does not significantly impact customer behaviour intentions through firm prestige. These results are expected to provide valuable insights for determining business strategies and guiding customer behaviour and store prestige. They are also crucial in economic growth, competitive advantage, market sustainability, and optimising customer experience journey for companies.

Conclusions. The study provides substantial clues to cafeteria managers regarding the factors affecting customer behaviour intentions. The basis of success in the cafeteria industry, one of the sectors where competition is at a high level in the service sector, is to understand customer behaviours and to evolve these behaviours in a way that creates value for the firm. In this respect, in the study aiming to investigate the factors affecting customer behavioural intention, perceived quality was used as the independent variable, and store prestige was used as a mediating variable. In the customer-based approach, firms' most critical customer behaviour components are customer satisfaction and loyalty. These variables are one of the factors that directly affect the firm's success. Examining the extent to which the perceived quality and store prestige issues affect the study's customer behaviour intention provides critical clues in the sectoral and scientific sense. The leading of these clues is that store prestige partially plays a mediating role in the interaction of perceived quality and customer behaviour intention. The most significant share in this interaction is atmospheric quality, one of the perceived quality dimensions. Because the substantial perceived quality dimension that affects customer behaviour intention through store prestige is atmosphere quality; in other words, in the cafeteria industry, atmosphere quality increases store prestige, and store prestige positively affects customer satisfaction and loyalty intentions. The quality dimension of the secondary matter regarding the study is service quality. Because it is seen that the increase in the service quality perception among customers also increases the store's prestige, this increase in the store prestige through service quality causes a remarkable increase in customer satisfaction and customer loyalty. A critical result of the study; Although store prestige is a critical factor in creating customer satisfaction and loyalty, store prestige does not have any mediator role in the relationship between food quality, customer satisfaction, and loyalty. This is the study's sample because it was conducted on firms serving both fast food and beverage in the service sector. It is seen that the food variety is relatively less in these establishments compared to fast food restaurants. Therefore, food quality does not affect the store's prestige and the customer behaviour intention through store prestige.

The study draws several conclusions that underscore the significance of atmosphere quality and service quality in the cafeteria industry. These quality factors, as perceived through customer experiences, directly influence their perceptions of store prestige and shape their behavioural intentions. The study provides valuable insights for companies regarding service design and excellence, offering critical policy recommendations to industry practitioners.

Expanding similar studies on customer experience quality factors that influence customer behaviour intentions in the cafeteria industry is a suggestion for future research. Such studies would make significant contributions to the field both theoretically and practically. Furthermore, considering the importance of store prestige in today's competitive environment and its significant impact on shaping customer behaviours, it is recommended that researchers conduct a more comprehensive investigation into the factors that contribute to store prestige. This would provide a deeper understanding of the topic and offer valuable insights for businesses. Moreover, while numerous studies have been conducted in the restaurant and fast-food industry, relatively fewer studies have focused on the cafeteria industry. Given the distinct characteristics of the cafeteria industry compared to these other sectors, conducting comprehensive studies specific to the cafeteria industry would contribute to the industry's development in dynamic market conditions and shed light on critical factors that shape the industry. Thus, filling the literature gap regarding the cafeteria industry's application area is a critical suggestion.

In addition to the above critical results, it is evident that there are various limitations regarding the study. Conducting the study only to firms located in a specific region constitutes the space constraint of the study. The cultural differences between regions and customer typologies may differ from region to region. Another constraint regarding the study is the constraint related to the sector. They were conducting the study on firms operating both as fast food restaurants and cafeterias to narrow the area where the study is carried out. From this point of view, carrying out similar studies in different sectors and different regions in the future will provide more comprehensive information.

Conflicts of Interest: The author declares no conflict of interest.

Data Availability Statement: The data that support the findings of this study are available from the

Corresponding author upon reasonable request.

Informed Consent Statement: Not applicable.







References

Alrwashdeh, M., Jahmani, A., Ibrahim, B., & Aljuhmani, H. Y. (2020). Data to model the effects of perceived telecommunication service quality and value on user satisfaction and e-WOM among telecommunications users in North Cyprus. *Data in brief*, 28, 104981. [Google Scholar] [CrossRef]

Alvarez-Monell, A., Subias-Gusils, A., Mariné-Casadó, R., Belda, X., Gagliano, H., Pozo, O. J., ... & Escorihuela, R. M. (2022). Restricted cafeteria feeding and treadmill exercise improved body composition, metabolic profile and exploratory behaviour in obese male rats. *Scientific Reports*, *12*(1), 19545. [Google Scholar] [CrossRef]

Andaleeb, S. S., & Caskey, A. (2007). Satisfaction with food services: Insights from a college cafeteria. *Journal of Foodservice Business Research*, 10(2), 51-65. [Google Scholar] [CrossRef]

Anderson, J. C., & Gerbing, D. W. (1988). Structural equation modelling in practice: A review and recommended two-step approach. *Psychological bulletin*, 103(3), 411. [Google Scholar] [CrossRef]

Kanthi, Y. A., Suharyono, S., & Kumadji, S. (2016). Pengaruh Kualitas Layanan Terhadap Nilai Pelanggan, Kepuasan Pelanggan dan Loyalitas Pelanggan (Studi pada Klinik dr. Sumakto, Sp. A (K) di Malang). *Profit: jurnal administrasi bisnis*, 10(1), 34-45. [Google Scholar] [CrossRef]

Bartikowski, B., Walsh, G., & Beatty, S. E. (2011). Culture and age as moderators in the corporate reputation and loyalty relationship. *Journal of business research*, 64(9), 966-972. [Google Scholar] [CrossRef]

Berman, B., Evans, J. R., & Chatterjee, P. (2018). *Retail management: A strategic approach*. Pearson Education Limited. [Google Scholar]

Bloemer, J., & De Ruyter, K. (1999). Customer loyalty in high and low involvement service settings: The moderating impact of positive emotions. *Journal of marketing management*, 15(4), 315-330. [Google Scholar] [CrossRef]

Bolton, R. N., & Drew, J. H. (1991). A multistage model of customers' assessments of service quality and value. *Journal of consumer research*, 17(4), 375-384. [Google Scholar] [CrossRef]

Bove, L., & Mitzifiris, B. (2007). Personality traits and the process of store loyalty in a transactional-prone context. *Journal of Services Marketing*.[Google Scholar] [CrossRef]

Cardozo, R. N. (1965). An experimental study of customer effort, expectation, and satisfaction. *Journal of marketing research*, 2(3), 244-249. [Google Scholar] [CrossRef]

Carranza, R., Díaz, E., & Martín-Consuegra, D. (2018). The influence of quality on satisfaction and customer loyalty with an importance-performance map analysis: Exploring the mediating role of trust. *Journal of Hospitality and Tourism Technology*, 9(3), 380-396. [Google Scholar] [CrossRef]

Choi, I. Y., Moon, H. S., & Kim, J. K. (2019). Assessing personalised recommendation services using expectancy disconfirmation theory. *Asia Pacific Journal of Information Systems*, 29(2), 203-216. [Google Scholar] [CrossRef]

Chun, S. H., & Nyam-Ochir, A. (2020). The effects of fast food restaurant attributes on customer satisfaction, revisit intention, and recommendation using DINESERV scale. *Sustainability*, *12*(18), 7435. [Google Scholar] [CrossRef]

Churchill Jr, G. A., & Surprenant, C. (1982). An investigation into the determinants of customer satisfaction. *Journal of marketing research*, 19(4), 491-504. [Google Scholar] [CrossRef]

Ma, E., QU, H., & Eliwa, R. A. (2014). Customer loyalty with fine dining: The moderating role of gender. *Journal of Hospitality Marketing & Management*, 23(5), 513-535. [Google Scholar] [CrossRef]

Dapas, C. C., Sitorus, T., Purwanto, E., & Ihalauw, J. J. (2019). The effect of service quality and website quality of Zalora. Com on purchase decision as mediated by purchase intention. *Calitatea*, 20(169), 87-92. Daskalakis, S., & Mantas, J. (2008). Evaluating the impact of a service-oriented framework for healthcare interoperability. In S. K. Andersen, G. O. Klein, S. Stefan, & Aarts (Eds.), *EHealth Beyond the Horizon: Get IT There: Proceedings of MIE2008* (pp. 285–290). [Google Scholar]

Davis, B., & Carpenter, C. (2009). The proximity of fast-food restaurants to schools and adolescent obesity. *American Journal of public health*, 99(3), 505-510. [Google Scholar] [CrossRef]

Dawson, S. (1988). An exploration of the store prestige hierarchy: Reification. *Journal of Retailing*, 64(2), 133. [Google Scholar]

Dhurup, M., Mafini, C., & Malan, J. (2013). Consumer responses to salient image attributes in restaurant selection in Southern Gauteng, South Africa. *Mediterranean Journal of Social Sciences*, 4(3), 283. [Google Scholar] [CrossRef]

Dubois, B., & Czellar, S. (2002). Prestige brands or luxury brands? An exploratory inquiry on consumer







perceptions. [Google Scholar]

Etemad-Sajadi, R., & Rizzuto, D. (2013). The antecedents of consumer satisfaction and loyalty in the fast food industry: A cross-national comparison between Chinese and Swiss consumers. *International Journal of Quality & Reliability Management*. [Google Scholar] [CrossRef]

Famiyeh, S., Asante-Darko, D., & Kwarteng, A. (2018). Service quality, customer satisfaction, and loyalty in the banking sector: The moderating role of organisational culture. *International Journal of Quality & Reliability Management*. [Google Scholar] [CrossRef]

Fida, B. A., Ahmed, U., Al-Balushi, Y., & Singh, D. (2020). Impact of service quality on customer loyalty and customer satisfaction in Islamic banks in the Sultanate of Oman. *Sage Open*, *10*(2), 2158244020919517. [Google Scholar] [CrossRef]

Fornell, C., & Larcker, D. F. (1981). Structural equation models with unobservable variables and measurement error: Algebra and statistics. [Google Scholar] [CrossRef]

Garg, A., & Kumar, J. (2017). Exploring customer satisfaction with university cafeteria food services. An empirical study of Temptation Restaurant at Taylor's University, Malaysia. *European Journal of Tourism, Hospitality and Recreation*, 8(2), 96-106. [Google Scholar] [CrossRef]

Soleimani, A. G., & Einolahzadeh, H. (2018). The influence of service quality on revisit intention: The mediating role of WOM and satisfaction (Case study: Guilan travel agencies). *Cogent Social Sciences*, 4(1), 1560651. [Google Scholar] [CrossRef]

Ha, J., & Jang, S. S. (2012). The effects of dining atmospherics on behavioural intentions through quality perception. *Journal of services marketing*, 26(3), 204-215. [Google Scholar] [CrossRef]

Ha, J., & Jang, S. S. (2010). Effects of service quality and food quality: The moderating role of atmospherics in an ethnic restaurant segment. *International journal of hospitality management*, 29(3), 520-529. [Google Scholar] [CrossRef]

Hair, J. F., Ringle, C. M., & Sarstedt, M. (2013). Partial least squares structural equation modelling: Rigorous applications, better results and higher acceptance. *Long range planning*, 46(1-2), 1-12. [Google Scholar] [CrossRef]

Hair, J., Hollingsworth, C. L., Randolph, A. B., & Chong, A. Y. L. (2017). An updated and expanded assessment of PLS-SEM in information systems research. *Industrial management & data systems*. [Google Scholar]

Halstead, D., Hartman, D., & Schmidt, S. L. (1994). Multisource effects on the satisfaction formation process. *Journal of the Academy of marketing science*, 22(2), 114-129. [Google Scholar] [CrossRef]

Hanaysha, J. (2016). Testing the effects of food quality, price fairness, and physical environment on customer satisfaction in the fast food restaurant industry. *Journal of Asian Business Strategy*, 6(2), 31-40. [Google Scholar] [CrossRef]

Hidayat, A., Adanti, A. P., Darmawan, A., & Setyaning, A. N. (2019). Factors influencing Indonesian customer satisfaction and customer loyalty in local fast-food restaurants. *International Journal of Marketing Studies*, 11(3), 131-139. [Google Scholar] [CrossRef]

Hwang, J., & Hyun, S. S. (2012). The antecedents and consequences of brand prestige in luxury restaurants. *Asia Pacific Journal of Tourism Research*, 17(6), 656-683. [Google Scholar] [CrossRef]

Ifie, K., Simintiras, A. C., Dwivedi, Y., & Mavridou, V. (2018). How service quality and outcome confidence drive pre-outcome word-of-mouth. *Journal of Retailing and Consumer Services*, 44, 214-221. [Google Scholar] [CrossRef]

Jang, H. W., & Lee, S. B. (2020). Serving robots: Management and applications for restaurant business sustainability. *Sustainability*, *12*(10), 3998. [Google Scholar]

Jang, S. S., & Namkung, Y. (2009). Perceived quality, emotions, and behavioural intentions: Application of an extended Mehrabian–Russell model to restaurants. *Journal of Business Research*, 62(4), 451-460. [Google Scholar] [CrossRef]

Jang, S., Liu, Y., & Namkung, Y. (2011). Effects of authentic atmospherics in ethnic restaurants: investigating Chinese restaurants. *International Journal of Contemporary Hospitality Management*, 23(5), 662-680. [Google Scholar] [CrossRef]

Jeong, E., & Jang, S. S. (2011). Restaurant experiences triggering positive electronic word-of-mouth (eWOM) motivations. *International Journal of Hospitality Management*, 30(2), 356-366. [Google Scholar] [CrossRef]

Jiang, L., Hassan, M. M., Ali, S., Li, H., Sheng, R., & Chen, Q. (2021). Evolving trends in SERS-based techniques for food quality and safety: A review. *Trends in Food Science & Technology*, 112, 225-240. [Google Scholar] [CrossRef]



\$ sciendo



- Jin, N., Line, N. D., & Merkebu, J. (2016). The impact of brand prestige on trust, perceived risk, satisfaction, and loyalty in upscale restaurants. *Journal of Hospitality Marketing & Management*, 25(5), 523-546. [Google Scholar] [CrossRef]
- Khan, S., Hussain, S. M., & Yaqoob, F. (2013). Determinants of customer satisfaction in the fast food industry a study of fast food restaurants Peshawar Pakistan. *Studia Commercialia Bratislavensia*, *6*(21), 56. [Google Scholar] [CrossRef]
- Kim, H., & Choi, B. (2013). The influence of customer experience quality on customers' behavioural intentions. *Services Marketing Quarterly*, *34*(4), 322-338.[Google Scholar] [CrossRef]
- Koay, K. Y., Cheah, C. W., & Chang, Y. X. (2022). A model of online food delivery service quality, customer satisfaction and customer loyalty: a combination of PLS-SEM and NCA approaches. *British Food Journal*.[Google Scholar] [CrossRef]
- Konuk, F. A. (2019). The impact of retailer innovativeness and food healthiness on store prestige, store trust and store loyalty. *Food research international*, *116*, 724-730.[Google Scholar] [CrossRef]
- Kumar, A., & Grisaffe, D. B. (2004). Effects of extrinsic attributes on perceived quality, customer value, and behavioural intentions in B2B settings: A comparison across goods and service industries. *Journal of Business to Business Marketing*, 11(4), 43-74. [Google Scholar] [CrossRef]
- Kumar, A., Lee, H. J., & Kim, Y. K. (2009). Indian consumers' purchase intention toward the United States versus local brand. *Journal of business research*, 62(5), 521-527. [Google Scholar] [CrossRef]
- Levy, M., Weitz, B. A., Grewal, D., & Madore, M. (2012). *Retailing management* (Vol. 6). New York: McGraw-Hill/Irwin. [Google Scholar]
- Lewin, K. (1938). The conceptual representation and the measurement of psychological forces. [Google Scholar]
- Li, Y., & Shang, H. (2020). Service quality, perceived value, and citizens' continuous-use intention regarding e-government: Empirical evidence from China. *Information & Management*, 57(3), 103197. [Google Scholar] [CrossRef]
- Liu, W. K., Lee, Y. S., & Hung, L. M. (2017). The interrelationships among service quality, customer satisfaction, and customer loyalty: Examination of the fast-food industry. *Journal of Foodservice Business Research*, 20(2), 146-162. [Google Scholar] [CrossRef]
- Martens, H., & Martens, M. (2001). *Multivariate analysis of quality: an introduction*. John Wiley & Sons. [Google Scholar]
- Mobarak, N. M., Nassar, M. A., & Omar Barakat, M. (2022). Cause-related marketing and its impact on brand image and loyalty: Evidence from international fast-food chains. *Journal of Foodservice Business Research*, 1-26. Google Scholar] [CrossRef]
- Naeem, M. (2019). Role of social networking platforms as a tool for enhancing the service quality and purchase intention of customers in Islamic countries. *Journal of Islamic Marketing*. [Google Scholar] [CrossRef]
- Namkung, Y., & Jang, S. (2007). Does food quality really matter in restaurants? Its impact on customer satisfaction and behavioural intentions. Journal of Hospitality & Tourism Research, 31(3), 387-409. [Google Scholar] [CrossRef]
- Oliver, R. L. (1980). A cognitive model of the antecedents and consequences of satisfaction decisions. *Journal of marketing research*, 17(4), 460-469. [Google Scholar] [CrossRef]
 - oxfordlearnersdictionaries.com. (n.d.). *Cafe*. Retrieved from [Link]
- Oyman, M. (2002). Müşteri sadakati sağlamada sadakat programlarının önemi. Kurgu Anadolu Üniversitesi İletişim Bilimleri Fakültesi Uluslararası Hakemli İletişim Dergisi, 19(19), 169-185. [Google Scholar]
- Parasuraman, A., Zeithaml, V. A., & Berry, L. L. (1985). A conceptual model of service quality and its implications for future research. *Journal of marketing*, 49(4), 41-50. [Google Scholar] [CrossRef]
- Pettijohn, L. S., Pettijohn, C. E., & Luke, R. H. (1997). An evaluation of fast food restaurant satisfaction: determinants, competitive comparisons and impact on future patronage. *Journal of Restaurant & Foodservice Marketing*, 2(3), 3-20. [Google Scholar] [CrossRef]
- Pine, B. J., & Gilmore, J. H. (1998). *Welcome to the experience economy* (Vol. 76, No. 4, pp. 97-105). Harvard Business Review Press. [Google Scholar]
- Qin, G., & Prybutok, V. R. (2008). Determinants of customer-perceived service quality in fast-food restaurants and their relationship to customer satisfaction and behavioural intentions. *Quality Management Journal*, 15(2), 35-50. [Google Scholar] [CrossRef]
 - Qin, H., & Prybutok, V. R. (2009). Service quality, customer satisfaction, and behavioural intentions in







fast-food restaurants. *International Journal of Quality and service sciences*, 1(1), 78-95. [Google Scholar] [CrossRef]

Quoquab, F., Mohamed Sadom, N. Z., & Mohammad, J. (2020). Driving customer loyalty in the Malaysian fast food industry: The role of halal logo, trust and perceived reputation. *Journal of Islamic Marketing*, 11(6), 1367-1387. [Google Scholar] [CrossRef]

Rajput, A., & Gahfoor, R. Z. (2020). Satisfaction and revisit intentions at fast food restaurants. *Future Business Journal*, 6, 1-12. [Google Scholar] [CrossRef]

Ribeiro, M. A., & Prayag, G. (2019). Perceived quality and service experience: Mediating effects of positive and negative emotions. *Journal of Hospitality Marketing & Management*, 28(3), 285-305. [Google Scholar] [CrossRef]

Sampaio, C. A., Hernández-Mogollón, J. M., & Rodrigues, R. G. (2018). Assessing the relationship between market orientation and business performance in the hotel industry—the mediating role of service quality. *Journal of Knowledge Management*, 23(4), 644-663. [Google Scholar] [CrossRef]

Soebandhi, S., Wahid, A., & Darmawanti, I. (2020). Service quality and store atmosphere on customer satisfaction and repurchase intention. *BISMA* (*Bisnis Dan Manajemen*), *13*(1), 26-36. [Google Scholar] [CrossRef]

EM Steenkamp, J. B., Batra, R., & Alden, D. L. (2003). How perceived brand globalness creates brand value. *Journal of International Business Studies*, *34*, 53-65. [Google Scholar] [CrossRef]

Stokburger-Sauer, N., Ratneshwar, S., & Sen, S. (2012). Drivers of consumer—brand identification. *International journal of research in marketing*, 29(4), 406-418. [Google Scholar] [CrossRef]

Sulek, J. M., & Hensley, R. L. (2004). The relative importance of food, atmosphere, and fairness of wait: The case of a full-service restaurant. *Cornell hotel and restaurant administration quarterly*, 45(3), 235-247. [Google Scholar] [CrossRef]

Szczepańska, K., & Gawron, P. (2011). Changes in approach to customer loyalty. *Contemporary economics*, 5(1). [Google Scholar] [CrossRef]

Ta, A., & Nguyen, T. (2022). The Potentialities To Establish A Bubble Tea Buffet In Jyväskylä. [Google Scholar]

Tuncer, İ., Unusan, C., & Cobanoglu, C. (2021). Service quality, perceived value and customer satisfaction on behavioural intention in restaurants: An integrated structural model. *Journal of quality assurance in hospitality & tourism*, 22(4), 447-475. [Google Scholar] [CrossRef]

Uzir, M. U. H., Al Halbusi, H., Thurasamy, R., Hock, R. L. T., Aljaberi, M. A., Hasan, N., & Hamid, M. (2021). The effects of service quality, perceived value and trust in-home delivery service personnel on customer satisfaction: Evidence from a developing country. *Journal of Retailing and Consumer Services*, 63, 102721. [Google Scholar] [CrossRef]

Žabkar, V., Brenčič, M. M., & Dmitrović, T. (2010). Modelling perceived quality, visitor satisfaction and behavioural intentions at the destination level. *Tourism management*, 31(4), 537-546. [Google Scholar] [CrossRef]

Zarei, G., Asgarnezhad Nuri, B., & Noroozi, N. (2019). The effect of Internet service quality on consumers' purchase behaviour: The role of satisfaction, attitude, and purchase intention. *Journal of Internet Commerce*, 18(2), 197-220. [Google Scholar] [CrossRef]

Zeithaml, V. A. (1988). Consumer perceptions of price, quality, and value: a means-end model and synthesis of evidence. *Journal of marketing*, 52(3), 2-22. [Google Scholar] [CrossRef]

Zeithaml, V. A., Berry, L. L., & Parasuraman, A. (1996). The behavioural consequences of service quality. *Journal of marketing*, 60(2), 31-46. [Google Scholar] [CrossRef]

Zeithaml, V. A., Bitner, M. J., & Dremler, D. (1996). Services Marketing, international edition. *New York, NY and London: McGraw Hill.* [Google Scholar]

Zhang, S. N., Li, Y. Q., Liu, C. H., & Ruan, W. Q. (2021). Reconstruction of the relationship between traditional and emerging restaurant brands and customer WOM. *International Journal of Hospitality Management*, 94, 102879. [Google Scholar] [CrossRef]







Саглар Самса, Рh.D., Університет Кафкаса, Туреччина

Посередницька роль престижу компанії у взаємозв'язку між сприйняттям якості та намірами поведінки відвідувачів кафетеріїв

Клієнтський досвід розглядається як економічна, маркетингова, управлінська та конкурентна стратегія. Незалежно від перспективи, клієнтський досвід є бізнес-стратегією і критично важливою концепцією, яка відіграє ключову роль в успіху фірми у 21 столітті. В останні роки все більше уваги приділяється клієнтському досвіду як способу диференціації компаній та побудови міцних відносин зі своїми клієнтами. Цей підхід грунтується на побудові емоційних зв'язків зі своїми клієнтами, надаючи їм позитивний досвід, а також позитивних рекомендацій з вуст в уста. Щоб створити такий досвід, компанії застосовують клієнтоорієнтований підхід, який передбачає розуміння потреб, уподобань і поведінки своїх клієнтів. Цей підхід вимагає відходу від традиційних стратегій, орієнтованих на продукт чи продаж, і натомість ставить клієнта в центр діяльності компанії та процесів прийняття рішень. З точки зору клієнтоорієнтованості, відповідність очікуванням клієнтів у сфері клієнтського досвіду є дуже важливим для формування їхнього сприйняття, ставлення та поведінки. У статті досліджено посередницьку роль престижу фірми у взаємозв'язку між сприйняттям якості клієнтського досвіду та намірами клієнтів щодо їхньої поведінки. Для цього, шляхом анкетування, було зібрано дані від 230 учасників, які мали досвід відвідування кафетеріїв. Зібрані дані були збільшені до 5000 шляхом бутстрапінгу (похідної вибірки) за допомогою алгоритму PLS-SEM. Дослідження показало, що престиж частково пояснює та впливає на зв'язок між якістю сприйняття та намірами поведінки (задоволеність/лояльність клієнтів), але не впливає на зв'язок між якістю їжі та намірами поведінки (задоволеність/лояльність клієнтів). Дослідження також виявило, що престиж магазину впливає на зв'язок між якістю внутрішньої атмосфери закладу, якістю обслуговування та намірами поведінки (задоволеність/лояльність клієнтів). Отже, політика управління кафетеріями повинна надавати пріоритет внутрішній атмосфері закладу та якості обслуговування. Ці фактори безпосередньо впливають на престиж закладу, що призводить до підвищення рівня задоволеності та лояльності клієнтів.

Ключові слова: якість атмосфери, лояльність клієнтів, задоволеність клієнтів, якість їжі, якість обслуговування.